


JAG-850-2-EX





- Civil aviation applications
- Land mobile networks
- Public security and safety
- Transportation networks











	Electrical Specifications		Mechanical Specifications			
	Model JAG-850-2-EX	**Value depends on λ spacing and dipole orientations	Model	JAG-850-2-E	***Based on if dipoles mo on 10-foot 2-inch AL mas	
-EX Product Specification Sheet.	Frequency Range (MHz)	806 – 870	Height	inches (mm)***	120 (3,048)	
	Bandwidth @ 1.5:1	Width	inches (mm)***	13 (330.2)		
	VSWR or Better (MHz)	64	Depth	inches (mm)***	2 (50.8)	
	Polarization	Vertical	Weight	lb (kg) "Value based on sup		
	Radiation Pattern Adjustable	Pattern Adjustable (See pages 2 & 3)**		Support Mast *See JAG Delta0 Series application notes for deta		
	Nominal Gain (dBd) 3 – 4.2 (Depending on spacing)**		Outside Diameter No mast supplied* *(See JAG pipes page for suitable masts)			
	Nominal Horizontal	205 – 215	, , , , , ,			
	3dB Beamwidth (Deg)		Support Mast		See JAG Delta0 Series pplication notes for details	
	Nominal Vertical 3dB Beamwidth (Deg)	33 – 35	Allowable	Inches (mm)	N/A*	
			Mounting Information 2 dip		oole clamps supplied	
ᄴ	Maximum Average Power (Watts) 150					

5	Environmental			
mounted nast pipe	Model JAG-850-2-EX			
)	Survival Wind Velocity With no Ice	"Values based on 10-foot 2-inch O.D. AL mast & ½2, spacing mph (km/h) 175 (282)*		
	Survival Wind Velocity With Ice	"Values based on 10-foot 2-inch O.D. AL mast & ½λ. spacing mph (km/h) 110 (1777)*		
letails	Maximum Allowable Radial Ice Buildup	"Values based on 10-foot 2-inch O.D. AL mast & ½2, spacing inches (mm) 0.5 (12.7)*		
	Equivalent Flat Plate Area	"Values based on 10-foot 2-inch O.D. AL mast & ½λ. spacing ft^2 (m^2) 0.96 (0.09)*		
	Lateral thrust (100mph) 0 Radial Ice Buildup	"Values based on 10-foot 2-inch O.D. AL mast & አን. spacing Ibs (N) 38.5 (171.3)*		
ed	Torsional moment (100mph) "Values based on 10-foot 2-inch 0.D. At most & ½% spacing 0 Radial Ice Buildup ft-lbs (Nm) 11 (14.9)*			
	Bending moment (100mph) "Values based on 10-foot 2-inch 0.D. AL mast 8 VA. spacing 0 Radial Ice Buildup ft-lbs (Nm) 66.2 (89.4)*			

Dated: April-10-2010

Electromagnetics

Lightning Protection

Issue: 1

DC Ground

RF EMI Engineering Technology 26-1750 Creek Way Burlington, Ontario L7L 7E2 Canada

Email: info@jagelectromagnetics.com Web: <u>www.jagelectromagnetics.com</u> Tel (647)-746-5937 Fax (905)-332-8093

Pigtail (ft) & RF Connector

Made in Canada

JAG's dedication to continuous Research & Development will result in product improvements as they evolve.

Rev041010.0

Page 1/4

Specifications are subject to change without notice. As a result, all information contained in the present datasheet is subject to confirmation at time of ordering.

1 - 1.5 & 'N' Male

DeltaO Series

EXPOSED FOLDED 800 MHz 900 MHz

JAG-850-2-EX

Features

- 2-year factory warranty (See page 3)
- Broadband (64 MHz)
- Suitable for multi-frequency systems
- Soldered internal joints
- Small for easy transport and installation
- Field adjustable pattern and gain
- DC Grounded
- Stainless steel hardware
- Easy storage
- Operation in harsh environments
- Optional mast pipe can be supplied*
- Natural rubber plugs
- Side or tower top mountable
- Optional coatings such as black paint
- Ideal for mobile command vehicles
- Ideal for rented or temporary repeaters





Shippable

Description

The JAG-850-2-EX is a 2-bay version of the JAG-850-1-EX. Its unique high efficiency wide bandwidth design allows it to cover the entire 806-870 MHz frequency span with a VSWR of 1.5:1 or better. Because of its bandwidth and very low intermodulation response, the JAG-850-2-EX is useful in a wide range of functions ranging from trunking, cellular, government, transit, telemetry/SCADA, and endless other applications.

The JAG-850-2-EX as well as the rest of the multi-bay arrays that are based on it feature 6061-T6 aluminum and stainless steel construction. Features such as high quality coax, soldered and welded joints as well as minimized dissimilar metal contacts ensure trouble free

This series (Delta0) is based on an external harness design, which allows easy field adjustment of gain and radiation pattern. The external harness design also offers flexibility in mounting scenarios from tower legs to various pipe sizes. The absence of bulky masts, make Delta0 series easy to transport, install, and ship. Shipping costs are much cheaper for Delta0 series antennas.

Rugged construction, lightweight, and ease of installation, make the JAG-850-2-EX ideal for leased or rented system use. Its bandwidth also makes it perfect to stock for re-use or re-sale.

JAG-850-2-EX at a glance

Note: Only one of the dipoles out of the 2 bays is shown here for illustration purposes Gain values below represent complete antenna (not a single dipole)



1/4 - wave spacing (3.5 - 4.2 dBd gain)(Offset pattern)



½ - wave spacing (3 - 3.7 dBd gain)(Bi-directional / Elliptical pattern)



Heavy-duty galvanized clamp w/S.S. hardware



Natural rubber plugs

*Site-specific mounting masts and clamps are recommended for Delta0 Series antennas. Please consult JAG to determine suitable accessories for your application

Dated: April-10-2010

JAG-850-2-EX Product Specification Sheet



RF EMI Engineering Technology 26-1750 Creek Way Burlington, Ontario L7L 7E2 Canada

Email: info@jagelectromagnetics.com Web: <u>www.jagelectromagnetics.com</u> Tel (647)-746-5937 Fax (905)-332-8093

Made in Canada



Copyright © JAG Electromagnetics

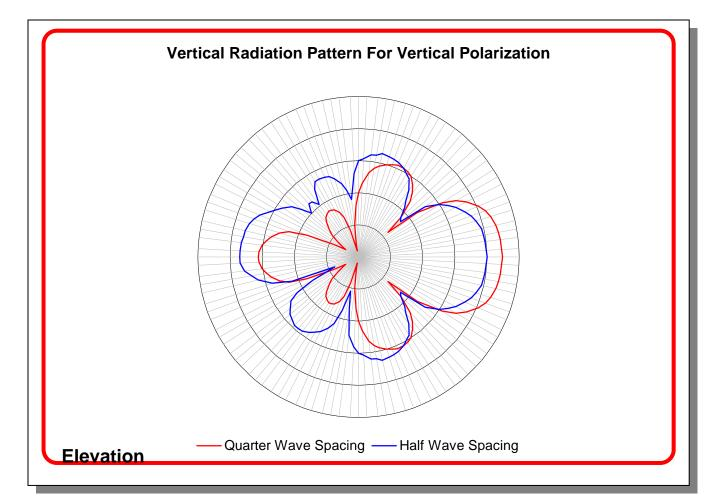
Rev041010.0

Page 2/4

JAG's dedication to continuous Research & Development will result in product improvements as they



JAG-850-2-EX



^{*} This is a general representation of the Delta0 Series JAG-850-2-EX antenna radiation pattern. For the latest detailed pattern contact JAG Applications Engineering.

WARRANTY

JAG Electronmagnetics warrants all its products against defects in material or workmanship and is only applicable if failure results from these factors within two years from the purchase date by the user. Jag Electromagnetics will be responsible for the supply, at no charge, of new or rebuilt replacements in exchange for defective parts for the duration of the warranty. This warranty does not extend to any JAG products that have been subject to misuse, neglect, accident, improper installation or application. In addition, this warranty does not extend to products that have been repaired or substantially altered outside our manufacturing plant.

JAG Electromagnetics will not be liable for any incidental or consequential damages due to failure of a JAG product under this warranty or any implied warranty. JAG is in no event liable for consequential damages or other costs of any kind as a result of the use of the products manufactured by JAG. No envoy is sanctioned to presume for JAG any other legal responsibility in connection with JAG products. JAG Electromagnetics is not accountable for replacement of any product damaged by lightning.

Dated: April-10-2010



Issue: 1

RF EMI Engineering Technology 26-1750 Creek Way Burlington, Ontario L7L 7E2 Canada

Email: info@jagelectromagnetics.com Web: www.jagelectromagnetics.com Tel (647)-746-5937 Fax (905)-332-8093 Made in Canada

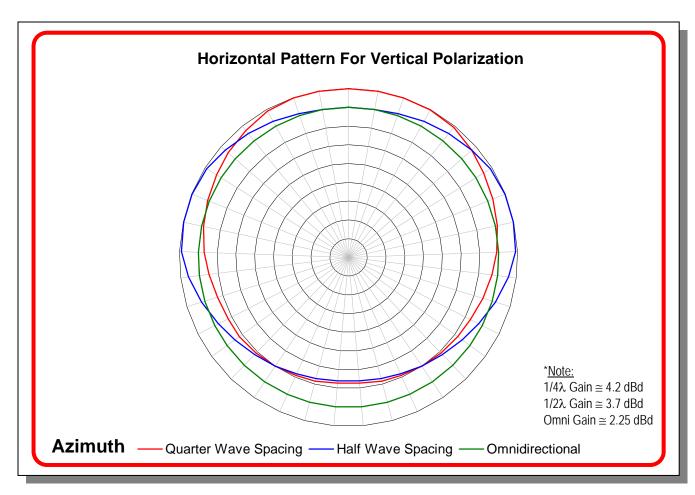
Rev041010.0 Page 3/4



JAG's dedication to continuous Research & Development will result in product improvements as they evolve



JAG-850-2-EX



^{*} This is a general representation of the Delta0 Series JAG-850-2-EX antenna radiation pattern. For the latest detailed pattern contact JAG Applications Engineering.

Toronto:

JAG Electromagnetics 1750 Creek Way, Unit 26 Burlington, Ontario, Canada L7L 7E2 Tel (647)-746-5937 Fax (905)-332-8093

Email: info@jagelectromagnetics.com

Saskatoon:

JAG Electromagnetics
P.O. Box 20030
Saskatoon, Saskatchewan, Canada
S7L 7K9
Tel (647)-746-5937
Fax (905)-332-8093
Email: info@jagelectromagnetics.com

Published by JAG and printed in Canada. This document cannot be printed or duplicated other than for its intended purpose as a JAG product selection guide without the written consent of JAG Electromagnetics.

Dated: April-10-2010



Issue: 1

RF EMI Engineering Technology 26-1750 Creek Way Burlington, Ontario L7L 7E2 Canada

Email: info@jagelectromagnetics.com Web: www.jagelectromagnetics.com Tel (647)-746-5937 Fax (905)-332-8093 Made in Canada

i Kevu

Rev041010.0 Page 4/4



Copyright © JAG Electromagnetics

JAG's dedication to continuous Research & Development will result in product improvements as they evolve. Specifications are subject to change without notice. As a result, all information contained in the present datasheet is subject to confirmation at time of ordering